| | NORC University of Chicago | | |
|-----------------------|---|--------------|--------|
| | CENTER FOR HUMAN RESOURCE RESEARCH Ohio State University | | |
| | National Longitudinal Survey Of Labor Market Experience | | |
| | ROUND TWELVE Youth Survey, 1990 | | |
| | EMPLOYER SUPPLEMENT | | |
| 1. NAME OF EMPLOYER _ | | BEGIN DECK _ | 09-38/ |

CASE # ____

NORC-4512-02

OMB: 1220-0109

EXP: 12-31-90

49-50/

Now I'd like to ask a few questions about your employment with (EMPLOYER NAME, THIS SUPPLEMENT). 1. ARE THERE EMPLOYERS LISTED AT ITEM 6 OF THE INFORMATION SHEET? <u>INTERVIEWER</u>: 39-40/ NO..... (GO TO Q.2, PAGE ES-2) 0 SEE INFORMATION SHEET ITEM 6. HAVE YOU ALREADY Α. INTERVIEWER: COMPLETELY FILLED OUT (PAGES ES-1 THROUGH ES-19) AN EMPLOYER SUPPLEMENT FOR EVERY EMPLOYER LISTED THERE? (IF SO, EVERY EMPLOYER NAME AT ITEM 6 WILL BE CHECK-MARKED.) YES...... (GO TO Q.2, PAGE ES-2) 1 41-42/ NO (ANSWER B) 0 IS EMPLOYER NAME, THIS SUPPLEMENT, LISTED AT ITEM 6 OF B. <u>INTERVIEWER</u>: INFO SHEET? YES (ASK C) 1 43-44/ NO (GO TO D) 0 IF YES TO B, ASK C: Is this the same (EMPLOYER NAME) you were working for (last year) on (DATE OF LAST INTERVIEW)? 45-46/ Yes (GO TO F) 1 No .. (INTERVIEWER: YOU NOW HAVE TWO JOBS WITH THE SAME EMPLOYER NAME TO ASK ABOUT. ENTER THE EMPLOYER NAME ON THE COVER OF AN ADDITIONAL SUPPLEMENT TO ASK ABOUT LAST YEAR'S EMPLOYER, AND SAY: Right now, let's keep talking about the most recent (EMPLOYER NAME) you've worked for (THEN GO TO Q.3, PAGE ES-3)..... 0 IF NO TO B, ASK D: Our records show that you were working for [EMPLOYER(S) IN ITEM 6 ON INFO SHEET] when you were last interviewed on (DATE OF LAST INTERVIEW). Is (EMPLOYER NAME, THIS SUPPLEMENT) the same employer (as any of these)? 47-48/ No (GO TO Q.2, PAGE ES-2) 0 IF MORE THAN ONE EMPLOYER IS NOT CHECK-MARKED AT ITEM 6 OF INFO SHEET, ASK: E. Which one is the same? THEN GO TO F. PLACE A CHECK MARK BY THIS EMPLOYER NAME ON INFO SHEET F. <u>INTERVIEWER</u>: ITEM 6 AND TRANSFER THE NAME AND EMPLOYER NUMBER HERE. THEN GO ON TO G.

G. INTERVIEWER: SKIP TO Q.6, PAGE ES-3.

(EMPLOYER NAME)

AT Q.6, ENTER DATE OF THE LAST INTERVIEW IN THE BOXES PROVIDED AND GO TO Q.7, PAGE ES-4.

(NUMBER)

| 20 | | 2 |
|-----|---|---|
| r.S | - | Z |

| | ES-2 | DECK 1 |
|-----------------------------|---|----------|
| <u>INTERVIEWER</u> : | ARE THERE EMPLOYERS LISTED AT ITEM 7 OF INFORMATION S | HEET? |
| | YES | 51-52/ |
| A. <u>INTERVIEW</u> | ER: SEE INFO SHEET, ITEM 7. HAVE YOU ALREADY COMPLETE AN EMPLOYER SUPPLEMENT FOR EVERY EMPLOYER LISTED T (IF SO, EVERY EMPLOYER NAME AT ITEM 7 WILL BE CHECK-MARKED.) | |
| | YES (GO TO Q.3, PAGE ES-3) 1 NO (ANSWER B) 0 | 53 - 54/ |
| IF NO, ANSWER B. INTERVIEWE | | 7 OF |
| | YES | 55-56/ |
| IF YES TO B, A | ASK C: | |
| | the same (EMPLOYER NAME) you worked for during the (yeaur last interview on (DATE OF LAST INTERVIEW)? | r/time) |
| | Yes (GO TO F) | 57-58/ |
| IF NO TO B, AS | <u>SK D</u> : | |
| (DATE OF | rds show that during the (year/time) before our last in LAST INTERVIEW), you worked for [EMPLOYER(S) IN ITEM 7 Is (EMPLOYER NAME, THIS SUPPLEMENT) the same employer)? | ON INFO |
| | Yes | 59-60/ |
| | ONE EMPLOYER IS NOT CHECK-MARKED AT ITEM 7 OF INFO SHEE is the same? THEN GO TO F. | T, ASK: |
| F. <u>INTERVIEW</u> | ER: PLACE A CHECK MARK BY THIS EMPLOYER NAME ON INFO S ITEM 7 AND TRANSFER THE NAME AND EMPLOYER NUMBER H THEN GO ON TO G. | |
| | | 61-62/ |
| G. When did y INTERVIEW) | you begin to work again for this employer after (DATE 0)? | F LAST |

SKIP TO Q.6, PAGE ES-3.

AT Q.6, ENTER DATE IN BOXES PROVIDED AND GO TO Q.7, PAGE ES-4.

| 3. | When did you first start working for (EMPLOYER)? MONTH DAY YEAR | 63-68/ |
|----|---|-------------|
| 4. | <u>INTERVIEWER</u> : CIRCLE CORRECT CODE: | |
| | DATE IN Q.3 IS <u>BEFORE</u> THE DATE OF LAST INTERVIEW (ASK Q.5) 1 | 69-70, |
| | DATE IN Q.3 IS THE <u>SAME AS</u> THE DATE OF THE LAST INTERVIEW (TRANSFER THE DATE IN Q.3 TO Q.6 AND GO | |
| | ON TO Q.7, PAGE ES-4) 2 | |
| | DATE IN Q.3 IS <u>AFTER</u> THE DATE OF THE LAST INTERVIEW (TRANSFER THE DATE IN Q.3 TO Q.6 AND GO | |
| | ON TO Q.7, PAGE ES-4) 3 | |
| | of one month or more during which you were <u>not</u> working for (EMPLOYER), not counting <u>paid</u> vacation or <u>paid</u> sick leave? Yes (ASK A & B) | 71-72/ |
| | No (GO TO B) 0 | , , , , , , |
| | IF YES, ASK A & B: | |
| | A. What is the total number of months you <u>did</u> work for (EMPLOYER) <u>before</u> (DATE OF LAST INTERVIEW)? | |
| | ENTER NUMBER OF MONTHS: | 73-74/ |
| | B. For <u>all</u> of the <u>rest</u> of the questions we have about (EMPLOYER), please think only of the time you worked for (EMPLOYER) since (DATE OF LAST INTERVIEW). | |
| | C. <u>INTERVIEWER</u> : ENTER DATE OF LAST INTERVIEW AT Q.6 AND GO ON TO Q.7, PAGE ES-4. | |
| 6. | REFERENCE DATE FROM Q.1G, Q.2G, Q.3, OR Q.5C: | |
| | | 75 - 80/ |

| | Yes (GO TO A) 1 |
|--------|--|
| | No (ASK B-E, PAGES ES-5-6) 0 |
| INTERV | IEWER NOTE: IF RESPONDENT HAS DIFFICULTY DECIDING WHETHER "CURRENTLY WORKING", USE THESE PROBES: |
| LEAV | N MATERNITY LEAVE, PROBE: WILL RESPONDENT BE ON MATERNITY E FOR LESS THAN 90 DAYS, TOTAL? IF SO, CODE "YES," CURRENTLY ING, AT Q.7, ABOVE. IF NOT, CODE "NO," NOT CURRENTLY WORKING. |
| FOR | OTHER INSTANCES WHERE R HAS DIFFICULTY DECIDING, PROBE: |
| 1. | DOES R RECEIVE WAGES FROM EMPLOYER FOR TIME NOT WORKING THERE |
| | YES (CLASSIFY AS CURRENTLY WORKING) |
| | NO (GO TO 2) |
| 2. | IS THERE A COMMITMENT ON THE EMPLOYER'S AND RESPONDENT'S PART TO RETURN TO WORK IN THE FUTURE? |
| | YES (GO TO 3) |
| | NO (CLASSIFY AS NOT CURRENTLY WORKING) |
| | DON'T KNOW (GO TO 3) |
| 3. | IS THE RESPONDENT CURRENTLY ON LAYOFF? |
| | YES (CLASSIFY AS NOT CURRENTLY WORKING) |
| | NO (CLASSIFY AS CURRENTLY WORKING) |

IF CURRENTLY WORKING:

A. ENTER CURRENT INTERVIEW DATE IN ROW B OF CALENDAR. THEN, ENTER REFERENCE DATE FROM Q.6 IN ROW B OF CALENDAR AND DRAW LINE IN ROW FROM REFERENCE DATE TO PRESENT DATE. LABEL LINE WITH NAME OF EMPLOYER.

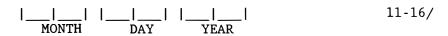
SKIP TO Q.8, PAGE ES-6

7. (continued)

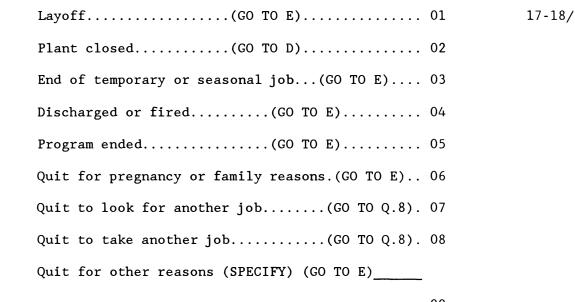
HAND CARD

IF NOT CURRENTLY WORKING AT Q.7, ASK B-E:

- B. When did you last stop working for (EMPLOYER)?
 - 1) ENTER IN BOX BELOW.



- 2) ENTER IN ROW B OF CALENDAR. ENTER REFERENCE DATE FROM Q.6, PAGE ES-3, IN ROW B OF CALENDAR. DRAW A LINE FROM REFERENCE DATE TO DATE STOPPED. LABEL THE LINE WITH THE NAME OF THE EMPLOYER.
- C. (HAND CARD J) Which of the reasons on this card best describes why you happened to leave this job? CODE ONE ONLY.



| 7 | (conti | nued) |
|---|--------|-------|
| | | |

| D. | (HAND CARD K). | Which of the | reasons on this | card | best describes why, | in |
|----|------------------|---------------|-----------------|-------|---------------------|----|
| | your opinion, yo | ou think that | plant closed? | (READ | CATEGORIES) CODE | |
| | ALL THAT APPLY. | | | | | |

| | Automation or modernization | 19-20/ |
|-----------|--|--------|
| | Work transferred to another location <u>in</u> the United States 02 | 21-22/ |
| HAND | Work sub-contracted to other organizations | 23-24/ |
| CARD K | Work transferred to another location <u>outside</u> the United States 04 | 25-26/ |
| | Foreign competition 05 | 27-28/ |
| | Bankruptcy 06 | 29-30/ |
| | Government environmental, health, or safety regulations | 31-32/ |
| | Other (SPECIFY) | |
| | 08 | 33-34/ |
| Ε. | Did you have a new job lined up before you left this one? | |
| | Yes 1 | 35-36/ |
| | No 0 | |

INTERVIEWER: READ FIRST PARAGRAPH FOR THE FIRST SUPPLEMENT ONLY.

8. For one reason or another, people often do not work for a week, a month, or even longer. For example, strikes, layoffs, and extended illnesses can cause people to miss work for a week or longer.

Between (DATE IN Q.6, PAGE ES-3) and (DATE IN Q.7B, PAGE ES-5/now), were there any periods of a full week or more during which you did <u>not</u> work for this employer, not counting <u>paid</u> vacations or <u>paid</u> sick leave?

| Yes(ASK A ON PAGE ES-8) | 1 | 37-38/ |
|---------------------------|---|--------|
| No(GO TO Q.9, PAGE ES-10) | 0 | |

PLEASE GO ON TO NEXT PAGE --->

CARD L 1) On strike (GO TO K) HAND 2) On layoff (GO TO K) CARD 3) Quit job but returned to same employer (GO TO E) 03 5) Some other reason for which you went on unpaid vacation or unpaid leave.(ASK C). 05 CARD M HAND CARD 12) FOR SCHOOL EMPLOYEES ONLY:

| DID NOT WANT TO WORK | PERSONAL/FAMILY REASONS 0 |
|-----------------------------------|------------------------------|
| ILL, DISABLED, UNABLE TO WORK 02 | VACATION |
| FOR SCHOOL EMPLOYEES: SCHOOL WAS | LABOR DISPUTE/STRIKE 0 |
| NOT IN SESSION FOR THIS PERIOD 03 | BELIEVED NO WORK AVAILABLE 1 |
| ARMED FORCES | COULD NOT FIND WORK 1 |
| PREGNANCY05 | IN SCHOOL 1 |
| CHILD CARE PROBLEMS | HAD ANOTHER JOB 1 |
| | IN JAIL 1 |
| | TRANSPORTATION PROBLEMS 1 |
| | OTHER 1 |

GAPS WITHIN JOBS

IF YES TO Q.8, ASK A:

A. Please tell me each period between (DATE IN Q.6, PAGE ES-3) and (now/DATE IN Q.7B, PAGE ES-5) during which you didn't work for this employer for a full week or more. PROBE: What other period was there during which you didn't work for this employer for a full week or more? ENTER DATES IN "A", NEXT PAGE. IF MORE THAN THREE PERIODS GO TO NEW EMPLOYER SUPPLEMENT P.ES-9. THEN ENTER BELOW THE TOTAL NUMBER OF SEPARATE PERIODS DURING WHICH R DID NOT WORK FOR THIS EMPLOYER:

| | | | | | | | • |
|-------|---|-----|----------|----------|---|---|--------|
| TOTAL | # | 0 F | SEPARATE | PERIODS: | 1 | 1 | 39-40/ |

FOR EACH SET OF DATES ENTERED IN A, ASK B:

B. You said that you were not working for (EMPLOYER) between (READ DATES IN A). Which of the categories listed on this card best describes the <u>main</u> reason why you were <u>not</u> working for (EMPLOYER) during this period of time?

| | HAND | CARD | L, | ΑT | LEFT. |
|---------|------|------|----|----|-------|

FOR REASONS 1-4: ENTER CODE IN B AND FOLLOW INSTRUCTIONS FOR THAT CODE.

FOR EACH REASON 5, ASK C:

C. What was the reason you were on unpaid vacation or unpaid leave? HAND CARD M. FOR REASONS 6-13: ENTER CODE IN B, THEN GO TO K.

| < | HAND | CARD | <u>M</u> , | ΑT | LEFT | |
|---|------|------|------------|----|------|--|
| | | | | | | |

FOR EACH REASON 14, ASK D:

D. What was the reason? RECORD VERBATIM IN D. ENTER CODE 14 IN B. THEN GO TO K.

ASK E-K FOR EACH REASON 3 OR 4 ON CARD L:

- E. During how many of those <u>weeks</u> were you looking for work or on layoff from this job--during none, some, or all of those weeks? SEE INSTRUCTIONS IN COLUMNS AT E ON PAGE ES-9.
- F. <u>INTERVIEWER</u>: USE WEEK CALENDAR TO DETERMINE WEEK NUMBERS FOR WEEK PERIOD(S)
 BEGAN AND WEEK PERIOD(S) ENDED. CIRCLE WEEK NUMBERS ON CALENDAR.
 THEN ENTER APPROPRIATE WEEK NUMBERS IN BOXES AT F.
- G. SUBTRACT WEEK BEGAN FROM WEEK ENDED AND ENTER DIFFERENCE IN G.
- H. You were not working from (DATE) to (DATE). That would be about (# OF WEEKS IN G) weeks when you were not working. For how many of these weeks were you looking for work or on layoff from a job? ENTER IN H.
- I. <u>INTERVIEWER</u>: SUBTRACT # OF WEEKS LOOKING FOR WORK OR ON LAYOFF (BOX H) FROM # OF WEEKS NOT WORKING (BOX G) AND ENTER IN I.


That leaves (# OF WEEKS IN I) weeks that you were not working or looking for work.

J. What would you say was the main reason that you were not looking for work during that period?

| INTERVIEWER: | RECORD VERBATIM. | THEN REFER | TO CODES | AT LEFT | AND ENTER |
|--------------|------------------|------------|----------|---------|-----------|
| | CODE IN BOXES AT | J. | | | |

| | - SEE | CODES | ΑT | LEFT |
|-------------|-------|-------|----|------|
|-------------|-------|-------|----|------|

K. INTERVIEWER: ARE THERE ANY ADDITIONAL PERIODS?



NO..(GO TO Q.9).... 0

NO....(GO TO Q.9).... 0

NO..(GO TO Q.9).... 0

| 9. | INTERVIEWER: WHAT IS SEX OF R? | | |
|-----|--|---|---|
| | MALE(SKIP T | 0 Q.12) 1 | 09-10/ |
| _ | FEMALE(GO TO | Q.10) | |
| 10. | Between (DATE IN Q.6, PAGE ES-3) and any periods of a full week or more d work with this employer because of a | uring which you took any <u>pai</u> | <u>d</u> leave from |
| | Yes(GO TO | Q.11) 1 | 11-12/ |
| | No(SKIP T | 0 Q.12) 0 | |
| 11. | Please tell me each period between (Q.7B, PAGE ES-5/now) during which yo full week or more because of a pregn received pay. PROBE: What other pe work for this employer for a full we birth of a child and you received pa THAN TWO PERIODS, GO TO A NEW EMPLOY BELOW THE TOTAL NUMBER OF SEPARATE P THIS EMPLOYER AND RECEIVED PAY: | u didn't work for this emplo ancy or the birth of a child riod was there during which ek or more because of pregna y? ENTER DATES IN "A", BELO ER SUPPLEMENT PAGE ES-10. T | yer for a and you you didn't ncy or the W. IF MORE HEN ENTER |
| | TOTAL NUMBER OF SEPARA | TE PERIODS: | 13-14/ |
| | LEAST RECENT | > <u>MO</u> | ST RECENT |
| | PERIOD 1 | PERIOD 2 | |
| | FROM | FROM | |
| | A. _ 15-20/ MONTH DAY YEAR | _ MONTH DAY YEAR | 27-32/ |
| | то | TO | |
| | 21-26/ | _ MONTH DAY YEAR | 33-38/ |


| 12. | How many hour | es per day (do/did) you usually work at this job? | |
|-----|------------------------|--|-----------|
| | | ENTER NUMBER OF HOURS: | 39-40/ |
| 13. | INTERVIEWER: | IS THIS EMPLOYER RECORDED IN Q.24, SECTION 5, PAGE 5 | 5-44? |
| | | YES (SKIP TO Q.22, PAGE ES-14) 1 | 41-42/ |
| | | NO 0 | |
| 14. | | rs per week (do/did) you <u>usually</u> work at this job? ING WEEKS WHEN YOU ARE/WERE WORKING). | |
| | | ENTER NUMBER OF HOURS: | 43-44/ |
| 15. | A. How many | hours per week (do/did) you usually work at this job | at home? |
| | | ENTER # OF HOURS: (ASK B) OR | 45-46/ |
| | | NONE(SKIP TO Q.16) | |
| | Q.14) hou | said earlier that you usually (work/worked)) (# OF HOurs per week at this job, had you already included the Q.15A) hours per week that you usually (work/worked) | e (# OF |
| | | Yes | 47-48/ |
| | | No (ASK C) 0 | |
| | at home a at your p | of the number of hours per week that you usually (won and the number of hours per week that you usually (won blace of employment, altogether how many hours per weekly work at this job? | k/worked) |
| | | ENTER HOURS PER WEEK: | 49-50/ |
| 16. | INTERVIEWER: | DID R WORK ON THIS JOB LESS THAN 10 HOURS A WEEK OR 10 HOURS OR MORE A WEEK? (SEE Q.15C OR IF Q.15C IS SEE Q.14.) | BLANK, |
| | | LESS THAN 10 HOURS A WEEK (SKIP TO Q.22, PAGE ES-14) | 51-52/ |
| | | 10 HOURS OR MORE A WEEK | |
| 17. | INTERVIEWER: | DID R WORK AT THIS JOB LESS THAN 9 WEEKS <u>OR</u> 9 WEEKS SINCE DATE OF LAST INTERVIEW? (SEE Q.6, PG. ES-3 AN PAGE ES-5. IF NECESSARY, SEE CALENDAR FOR WEEK NUMBER | ND Q.7B, |
| | | LESS THAN 9 WEEKS | |
| | | (SKIP TO Q.22, PAGE ES-14) 1 | 53-54/ |
| | | 9 WEEKS OR MORE 2 | |

| 18. | What kind of work (do/did) you usually do for (EMPLOYER)? IF MORE THAN ONE KIND OF WORK, PROBE: What kind of work did you do the longest for (EMPLOYER) [since (DATE OF LAST INTERVIEW)]? | | | | |
|-----|---|--------|--|--|--|
| | | 55-57/ | | | |
| 19. | What (are/were) some of your main activities or duties? RECORD VERBATIM. | | | | |
| | | | | | |
| 20. | What kind of business or industry (is/was) this? PROBE: What (do/did) they make or do? RECORD VERBATIM. | 58-60/ | | | |
| | | | | | |

| 21. (Are/Were) | you(READ CATEGORIES)? | |
|----------------|--|--------|
| | <pre>an employee of a <u>private</u> company, business, or individual for wages, salary, or commission (GO TO Q.22, PAGE ES-14)</pre> | 61-62/ |
| HAND CARD | a government employee (ASK A) 2 | |
| N | <pre>self-employed in own business, professional practice, or farm </pre> | |
| | working <u>without pay</u> in a family business or farm (SKIP TO Q.42, P. ES-19) 4 | |
| IF CODE 2 | IN Q.21, ASK A: | |
| | Were) you an employee of the federal government, state nment, or local government? | |
| | Federal government employee 1 | 63-64/ |
| | State government employee 2 | |
| | Local government employee 3 | |
| | DON'T KNOW 8 | |
| | | |
| | SKIP TO Q.22, PAGE ES-14 | |
| IF CODE 3 | IN Q.21, ASK B: | |
| B. (Is/Wa | as) your business incorporated or unincorporated? | |
| | Business incorporated 1 | 65-66/ |
| | Business unincorporated 2 | |
| | DON'T KNOW 8 | |

| 22. | READ FOR FIRST EMPLOYER SUPPLEMENT ONLY: [Now, we would like to ask you a |
|-----|---|
| | few questions concerning your earnings at that job. For these questions, |
| | please include any tips, overtime, and bonuses and give me the amount you |
| | earned before deductions like taxes and Social Security (are/were) taken |
| | out.] |

| Α. | Altogether, h | how much | (do/d | lid) | you y | <u>usually</u> | ear | n at | that | job? | ENTE | ER IN | |
|----|---------------|------------|-------|------|--------|----------------|-----|------|------|-------|------|-------|-----|
| | APPROPRIATE E | BOXES. | PROBE | IF | NECESS | SARY: | Was | that | per | hour, | per | day, | per |
| | week or what | ⊢ ? | | | | | | | | | | | |



B. (Are/Were) you paid by the hour on this job?

| Yes | (ASK C) | 1 | 77-78/ |
|------|-------------|---|--------|
| No(0 | GO TO Q.23) | 0 | |

C. How much (do/did) you earn per hour?

BEGIN DECK 5

23. INTERVIEWER: ARE BOTH Q.1F, PAGE ES-1 AND Q.2F, PAGE ES-2 BLANK?

| 24. | (Have/Had) your earning (EMPLOYER)? | s changed at all since you first started | working for |
|-----|-------------------------------------|--|-------------|
| | Yes. | (ASK Q.25) | 16-17/ |
| | No | (SKIP TO Q.26)0 | |
| 25. | <u> </u> | hen you <u>first</u> started working for (EMPLO PROBE IF NECESSARY: Was that per hour, 18-23/ 24-25/ | |
| | I <u></u> I. | , . CENTS | |
| | Per 1 | hour 01 | 26-27/ |
| | Per | day 02 | |
| | Per | week 03 | |
| | Bi-W | eekly (Every 2 weeks) 04 | |
| | Bi-M | onthly (Twice a month) 08 | |
| | Per | month 05 | |
| | Per | year 06 | |
| | Othe | r (SPECIFY) | |
| | | 07 | |

| 26. | <u>INTERVIEWER</u> : | IS THIS EMPLOYER RECORDED IN Q.24, SECTION 5, PAGE 5-44? | |
|-----|----------------------|---|----------|
| | | YES 1 | -29/ |
| | | NO(SKIP TO Q.28)0 | |
| 27. | <u>INTERVIEWER</u> : | IS R SELF-EMPLOYED? (IS Q.27, SECTION 5, PAGE 5-45 CODED 3 | 3?) |
| | | YES(SKIP TO Q.42, PAGE ES-19) 1 | 21.4 |
| | | NO(SKIP TO Q.40, PAGE ES-19) 0 | -31/ |
| 28. | <u>INTERVIEWER</u> : | IS R SELF-EMPLOYED? (IS Q.21, PAGE ES-13 CODED 3?) | |
| | | YES(SKIP TO Q.42, PAGE ES-19) 1 | |
| | | NO 0 | -33/ |
| 29. | <u>INTERVIEWER</u> : | DOES R WORK 30 HOURS OR MORE PER WEEK AT THIS JOB? IS Q.14 PAGE ES-11, OR Q.15C, PAGE ES-11, CODED 30 OR MORE HOURS? | '+ , |
| | | YES 1 | |
| | | NO(SKIP TO Q.40, PAGE ES-19) 0 | -35/ |
| 30. | <u>INTERVIEWER</u> : | HAS R WORKED LESS THAN 9 WEEKS AT THIS JOB SINCE DATE OF LAINTERVIEW? (SEE Q.6, PAGE ES-3, AND Q.7B, PAGE ES-5. IF NECESSARY, SEE CALENDAR FOR WEEK NUMBERS.) | AST |
| | | YES(SKIP TO Q.40, PAGE ES-19) 1 | |
| | | NO 0 | -37/ |
| | | | |

| 31. | (have/had) your responsibilities with (EMPLOYER) increased substantially? | | |
|-----|---|---------|--|
| | Yes 1 | 20 20 / | |
| | No 0 | 38-39/ | |
| 32. | Between (DATE IN Q.6, PAGE ES-3) and (DATE IN Q.7B, PAGE ES-5/now), (have/had) you received any promotions from this employer? | | |
| | Yes 1 | 40-41/ | |
| | No(SKIP TO Q.38, PAGE ES-18) 0 | 40-41/ | |
| 33. | When did you receive the promotion with (EMPLOYER)? IF MORE THAN ONE PROMOTION SINCE DATE IN Q.6, PAGE ES-3, ASK FOR THE MOST RECENT ONE. | | |
| | ENTER MONTH 42-43/ | | |
| | YEAR 44-45/ | | |
| 34. | Did your responsibilities or work load increase as a direct effect of receiving this promotion? | | |
| | Yes 1 | 16 171 | |
| | No 0 | 46-47/ | |
| 35. | Did the promotion that you received in (DATE IN Q.33) result in a pay | raise? | |
| | Yes 1 | 48-49/ | |
| | No 0 | 40-41/ | |
| | | | |

| 36. | Did you report to a different supervisor as a result of the promotion you received in (DATE IN Q.33, PAGE ES-17)? | that | | |
|-----|---|--------|--|--|
| | Yes | 50-51/ | | |
| 37. | Did you report to a higher level of supervisor as a result of this promotion? | | | |
| | Yes 1 | E0 E2/ | | |
| | No 0 | 52-53/ | | |
| 38. | . (Is it possible/Would it have been possible) for you to get (a/another) promotion with this employer? | | | |
| | Yes(SKIP TO Q.40, PAGE ES-19) 1 | 5, 55, | | |
| | No 0 | 54-55/ | | |
| 39. | What is the main reason it (is/was) not possible to get (a/another) promotion with this employer? | | | |
| | No further promotion potential 1 | | | |
| | Would have to wait for someone above you to leave 2 | | | |
| | Would need additional education or training 3 | 56-57/ | | |
| | Discrimination 4 | | | |
| | Other (SPECIFY) | | | |
| | 5 | | | |
| | | | | |

| 40. | (Are/Were) your wages or salary on this job set by a collective bargaining agreement between your employer and a union or employee association? | | | |
|-----|---|--|---------|--|
| | | Yes 1 | 58-59/ | |
| | | No (SKIP TO Q.42) 0 | 30-39/ | |
| | | DON'T KNOW OR DON'T UNDERSTAND(SKIP TO Q.42) 8 | | |
| 41. | (Are/Were) you a member of a union or employee association? | | | |
| | | Yes 1 | 60 61 / | |
| | | No 0 | 60-61/ | |
| 42. | <u>INTERVIEWER</u> : | ARE THERE ANY OTHER ADDITIONAL EMPLOYER SUPPLEMENTS NOT ASKED ABOUT? | YET | |
| | | YES (GO TO NEXT EMPLOYER SUPPLEMENT) 1 | 60.604 | |
| | | NO (GO TO SECTION 7, PAGE 7-61) 0 | 62-63/ | |